

Revision 1.01

SINGLE FREQUENCY LASER DIODES Distributed Feedback Laser





General Product Information

Product	Application
Tunable 780 nm DFB Laser	Spectroscopy
with hermetic 14-Pin Butterfly Housing (RoHS compliant)	Metrology
including Monitor Diode, Thermoelectric Cooler and Thermistor	
with PM Fiber and angle-polished Connector (APC)	



Absolute Maximum Ratings

Parameter	Symbol	Unit	min	typ	max
Storage Temperature	T _S	°C	-40		85
Operational Temperature at Case	T_{C}	°C	-40		85
Operational Temperature at Laser Chip	T_{LD}	°C	10		50
Forward Current	I _F	mA			160
Reverse Voltage	V_R	V			2
Output Power	P_{opt}	mW			50
TEC Current	I _{TEC}	Α			1.8
TEC Voltage	V_{TEC}	V			3.2

Measurement Conditions / Comments

Stress in excess of one of the Absolute Maximum Ratings may damage the laser. Please note that a damaging optical power level may occur although the maximum current is not reached. These are stress ratings only, and functional operation at these or any other conditions beyond those indicated under Recommended Operational Conditions is not implied.

Recommended Operational Conditions

Parameter	Symbol	Unit	min	typ	max
Operational Temperature at Case	T_{case}	°C	-20		65
Operational Temperature at Laser Chip	T_LD	°C	15		40
Forward Current	I _F	mA			140
Output Power	P_{opt}	mW	10		40

Measurement Conditions / Comments
measured by integrated Thermistor

Characteristics at $T_{LD} = 25^{\circ}$ at BOL

Parameter	Symbol	Unit	min	typ	max
Center Wavelength	λ_{C}	nm	779	780	781
Linewidth (FWHM)	Δλ	MHz		2	
Mode-hop free Tuning Range	$\Delta \lambda_{\text{tune}}$	pm		1500	
Temperature Coefficient of Wavelength	dλ / dT	nm / K		0.06	
Current Coefficient of Wavelength	dλ / dl	nm / mA		0.003	
Sidemode Supression Ratio	SMSR	dB	30	45	

Measurement Conditions / Comments
see images on page 4
see note 1)
see note 1)
$P_{opt} = 40 \text{ mW}$



Revision 1.01

SINGLE FREQUENCY LASER DIODES Distributed Feedback Laser



Characteristics at T _{LD} = 25° at BOL					
Parameter	Symbol	Unit	min	typ	max
Mode-hop free Temperature Range	T_{LD}	° C	15		45
Mode-hop free Power Range	P_{opt}	mW	10		40
Laser Current @ $P_{opt} = 40 \text{ mW}$	I_{LD}	mA			140
Slope Efficiency	η	W/A	0.15	0.5	0.8
Threshold Current	I_{th}	mA			70
Polarization Extinction Ratio	PER	dB		15	

Measurement Conditions / Comments
Temperature at Laser Chip
ex fiber
$P_{opt} = 40 \text{ mW}$

1) This variant allows wavelength tuning by temperature or current variation; in case of external backreflections small mode-hops of 100 MHz or less may appear; the use of a BFW01 or TOC03 package variants and effective optical isolation is recommended for spectroscopic application requiring absolutely mode-hop-free tuning.

Monitor Diode					
Parameter	Symbol	Unit	min	typ	max
Monitor Detector Responsivity	I _{mon} / P _{opt}	μΑ/mW	1		20

Meası	urement Conditions / Comments
$J_R =$	5 V

The Thoelectific Cooler					
Parameter	Symbol	Unit	min	typ	max
Current	I _{TEC}	А		0.4	
Voltage	U_TEC	V		0.8	
Power Dissipation (total loss at case)	P _{loss}	W		0.5	
Temperature Difference	ΔΤ	K			50

Measurement Conditions / Comments	
$P_{opt} = 40 \text{ mW}, \Delta T = 20 \text{ K}$	
$P_{opt} = 40$ mW, $\Delta T = 20$ K	
$P_{opt} = 40$ mW, $\Delta T = 20$ K	
$P_{opt} = 40 \text{ mW}, \Delta T = Tcase - TLD $	

Parameter	Symbol	Unit	min	typ	max
Resistance	R	kΩ		10	
Beta Coefficient	β			3892	
Steinhart & Hart Coefficient A	А			1.1293 x 10	-3
Steinhart & Hart Coefficient B	В		7	2.3410 x 10	-4
Steinhart & Hart Coefficient C	C		8	3.7755 x 10	-8

Thermistor (Standard NTC Type)

Measurement Conditions / Comments					
T _{LD} = 25° C					
$R_1 / R_2 = e^{\beta (1/T_1 - 1/T_2)} $ at $T_{LD} =$	0° 50° C				
$1/T = A + B(\ln R) + C(\ln R)^3$					
T: temperature in Kelvin					
R: resistance at T in Ohm					



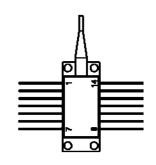
Revision 1.01

SINGLE FREQUENCY LASER DIODES Distributed Feedback Laser

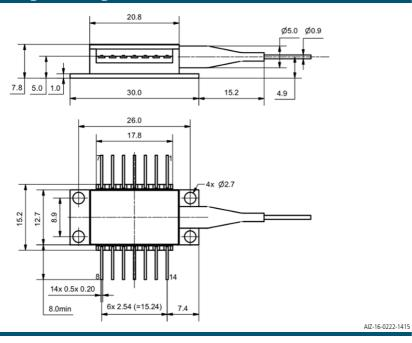



Pin Assignment

1	Thermoelectric Cooler (+)	14	Thermoelectric Cooler (-)	
2	Thermistor	13	Case	
3	Photodiode (Anode)	12	not connected	
4	Photodiode (Cathode)	11	Laser Diode (Cathode)	
5	Thermistor	10	Laser Diode (Anode)	
6	not connected	9	not connected	
7	not connected	8	not connected	
All 14 pins are isolated from case.				



Package Drawings

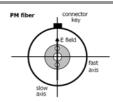




Fiber and Connector Type

PM Fiber	900 / 125 / $5.5~\mu m$, UV/Polyester-elastomer Coating (l = 1 +/-0.1 m)
Connector	different variants available

Measurement Conditions / Comments





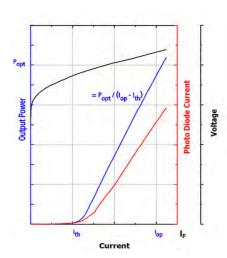
Revision 1.01

SINGLE FREQUENCY LASER DIODES Distributed Feedback Laser

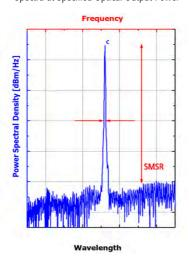


Typical Measurement Results

Output Power vs. Current



Spectra at Specified Optical Output Power



Performance figures, data and any illustrative material provided in this specification are typical and must be specifically confirmed in writing by eagleyard Photonics before they become applicable to any particular order or contract. In accordance with the eagleyard Photonics policy of continuous improvement specifications may change without notice.


Unpacking, Installation and Laser Safety

Unpacking the laser diodes should only be done at electrostatic safe workstations (EPA). Though protection against electro static discharge (ESD) is implemented in the laser package, charges may occur at surfaces. Please store this product in its original package at a dry, clean place until final use. During device installation, ESD protection has to be maintained.

The DFB laser is sensitive against optical feedback, so an optical isolator may be required in order to avoid any disturbance of the emission spectrum. Operating at moderate temperatures on proper heat sinks will contribute to a long lifetime of the diode.

Avoid direct and/or indirect exposure to the free running beam. Collimating and focussing the free running beam with optics as common in optical instruments will increase threat to the human eye.

Performance figures, data and any illustrative material provided in this specification are typical and must be specifically confirmed in writing by eagleyard Photonics before they become applicable to any particular order or contract. In accordance with the eagleyard Photonics policy of continuous improvement specifications may change without notice.





INVISIBLE LASER RADIATION
AVOID EYE OR SKIN EXPOSURE
TO DIRECT OR SCATTERED RADIATION
CLASS 4 LASER PRODUCT
WAVELENGTH 780 nm
MAX. OUTPUT POWER 50 mW



